4-WAY CONNECTOR WIRING DIAGRAM

4-WAY METAL CONNECTOR

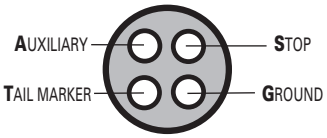

TRAILER END
As viewed from core back side where wires are attached with screws.

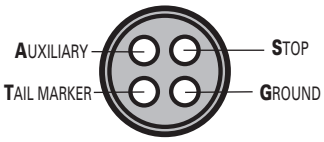

CAR END
As viewed from core back side where wires are attached with screws.

4-WAY FLAT CONNECTOR

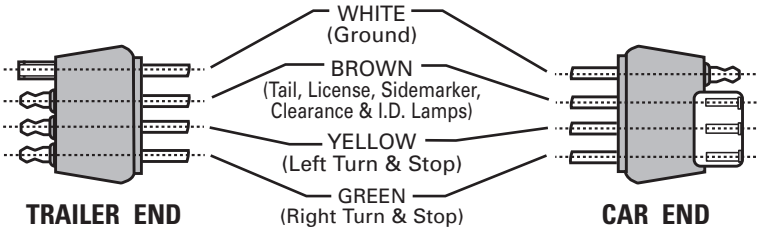

5-WAY CONNECTOR WIRING DIAGRAM

5-WAY FLAT CONNECTOR

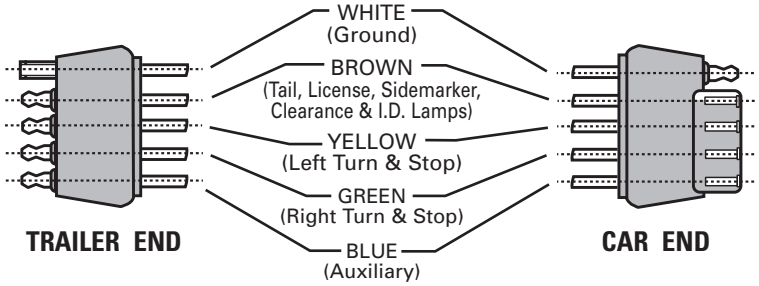

TRAILER WIRING DIAGRAM

1. White wire - ground to trailer frame
2. Side marker lights - amber
3. Brown wire
4. Yellow wire
5. Green wire
6. Clearance lamps - amber
7. Clearance lamps - red
8. Side marker lights - red
9. I.D. light bar - red
10. Tail, stop, and turn lights

Color coded for conformity to SAE, NMMA, and TMA standards, Wesbar wire is a snap to install. Color coding is:

WHITE - ground
BROWN - tail lights
- side marker lights
- clearance lights

YELLOW - left turn and stop lights
GREEN - right turn and stop lights
BLUE - auxiliary
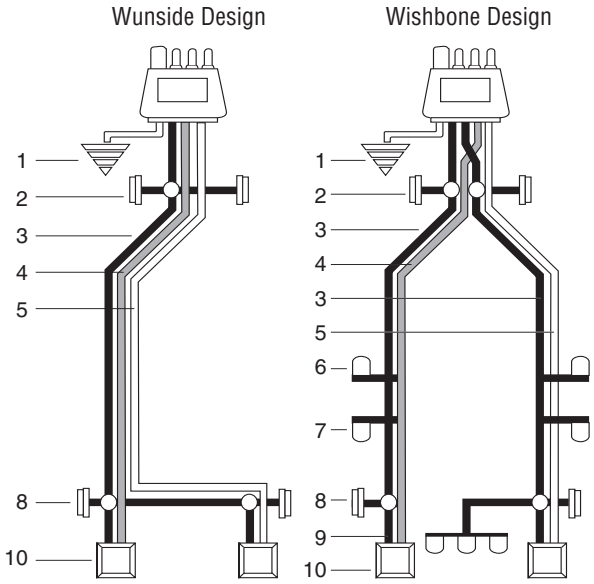
TECHNICAL INFORMATION IS CURRENT AS OF THE PRINTING OF THIS CATALOG. CONTACT TECHNICAL SERVICE FOR PERIODIC UPDATES.